Oclean Air2T Sonic Electric Toothbrush User Manual



www.oclean.com

Thank you for using Oclean Air2 Sonic Electric Toothbrush.

Due to the high-speed vibrations, it is normal to experience a tingling sensation while using the toothbrush for the first time. This feeling will gradually go away after 7 to 14 days.

If the toothbrush is not used for a long time, the battery will run out due to the power consumption from standby mode. This can be solved by charging, but the charging indicator on the brush will not light up instantly. Please wait for 6 - 10 minutes for the

It is normal for the toothbrush to heat up when it is charging. If the toothbrush becomes extremely hot, immediately stop charging and/or turn it off and send it to Oclean's authorized customer service center for checking.

non-official brush head.

Caution for Oral Sensitive Person:

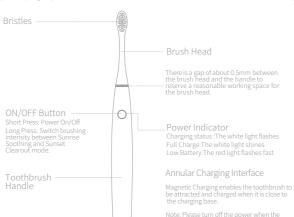
The following 3 types of people are not recommended to use this toothbrush unless you have already consulted the professional

- Person who has undergone or is under treatment for periodontal surgery.
- Person whose oral is sensitive.

Unless under the provision of guardian, this toothbrush is not suitable for people with reduced mental and physical capabilities, and

Please shut off the power when the charging base is needless or before cleaning.

Please regularly clean the power plug to prevent the accumulation of dust and dirt which can reduce the charging effect.



Oclean Air2 has 2 types of 2mins brushing plan: Sunrise Soothing(Default) and Sunset Clearout mode. To switch between intensities, just long press the power button for 2s under working condition.



Firstly, please insert the brush head well. A small gap of about 0.5mm into your mouth with a small should be left between the head and amount of soaked toothpaste to the main body so the brush head can prevent toothpaste from splashing.



Secondly, please turn on the forwardly onto the toothbrush body toothbrush when it has been put bristles at 45° from the gum line



and move the toothbrush slowly.

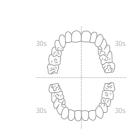


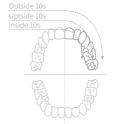
clean water after brushing.

Recommended Tooth Brushing Method

Brushing Time

Oral experts (Dentists) recommended that each brushing should be 2 to 3 minutes long.





Recommended Gestures for Different Oral Region









Charging Process

First Time Use

Charging time depends on the battery usage of user.

Working Process

The battery cannot be replaced by users themselves and can only be replaced by the staff in Oclean Authorized Client Center. Unauthorized bodies are forbidden to disassemble this product. The USB cable cannot be replaced by unauthorized body. If the

the rubber sealing ring with sharp item or metal

It is suggested by dentists that the head should be

changed every 2-3 months to maintain optimal

brushing.

If the charge current is less than 1 A, it may prolong the charging time. If the charger voltage is higher than 5V, it may damage the charging circuit.

Cleaning and Maintenance



deformation of the brush head.



Wipe the dirty parts of the charger with a soft Wipe the surface of charger with wet cloth.

Specifications

Product Name Model Name Input Power Charging 5V---0.5A

Battery Life 30 Davs (*) 800 mAh (**) Charging Time

** The battery capacity theoretically has a capacity range of ±50mAh.

These problems can be easily solved by the users with the solutions given below. Please conduct the following trouble shooting techniques prior to contacting professional after-sale services.

1.The vibration strength becomes weak

Lightly place the brush head on tooth. Pull the brush head from the body or gently insert the brush head leaving enough space

2. The toothbrush functioning for short time

The charging cradle is not in contacted with the charging ring of the body, and may have resulted in improper charging which can also be detected by the LED light.

Insufficient battery charge

Battery has completed its service life. If the red light of the foundation is on, please contact the Oclean Official Authorized Center for a replacement charger.

FCC WARNING

This device complies with part 15 of the FCC Rules. Operation is subject to the following two conditions: (1) this device may not cause

Any changes or modifications not expressly approved by the party responsible for compliance could void the user's authority to

NOTE: This equipment has been tested and found to comply with the limits for a Class B digital device, pursuant to Part 15 of the FCC Rules. These limits are designed to provide reasonable protection against harmful interference in a residential installation. This may cause harmful interference to radio communications. However, there is no guarantee that interference will not occur in a

If this equipment does cause harmful interference to radio or television reception,

which can be determined by turning the equipment off and on, the user is encouraged to try to correct the interference by one or more

- -- Reorient or relocate the receiving antenna.

The device has been evaluated to meet general RF exposure requirement. The device can be used in portable exposure condition without restriction.

EU	RE

EU Authorized Representative European Address: Totorių g.3, Kaunas, Email: service@mobalt.eu

REP Agency name: Mbrush UAB Lithuania Endorma Phone: +37067052772 Representative: Algirdas Tevelis Post Code: LT44237

Name: ______ Phone: ______ E-mail: ______ ZIP code: ______

Address:

Guarantee Certificate of Oclean Air2T Sonic Electric Toothbrush

Retailer: _____ Phone: _____ Address: _____

Sales date: _____ ZIP code: _____ Invoice no.: _____ Product type: _____ Manufacturing site: _____

Warranty Card of Oclean Air2T Sonic Electric Toothbrush

/ date	Fault description/reason/disposal	Equipment employed	Acceptance date	Serviceman

Manufacturer's address: 28G, Building 3, Dachong Business Center (phase III), No.18 Dachong 1st Road, Dachong Community, Yuehai Street, Nanshan District, Shenzhen, Guangdong, China

Made in China

ne arts	Pb	Hg	Cd	Cr6+	PBBs	PBDEs	4 Phthalates	Environment Protection	
A	0	0	0	0	0	0	0	10 years	
ic parts		0	0						
l hardware	0	0	0	0	0	0	0		

	Toxic and naminal substance of cicinent										
	Name of parts	Pb	Hg	Cd	Cr6+	PBBs	PBDEs	4 Phthalates	Environment Protection	FD/	
	Vibrating motor	0	0	0	0	0	0	0		гпг	
	Accessories	0	0	0	0	0	0	0	10 years	FHL	
	Battery	0	0	0						IРХ	



component is less than the limited quantity as specified in RoHS 2.0 Directive: 2011/65/EU & (EU) 2015/863. This indicates that the content of toxic and hazardous substances in at least one of the homogeneous

2011/65/EU & (EU) 2015/863.
Refer to battery Directive: 2006 / 66 / EC and amendment 2013 / 56 / EU
Refer to battery Directive: 2006 / 66 / EC and amendment 2013 / 56 / EU
Refer to battery Directive: 2006 / 66 / EC and amendment 2013 / 56 / EU
Refer to battery Directive: 2015/863.
Refer to battery Directive: 2016/863.
Refer to battery

A2T-用户手册-英文

- 1.成型尺寸:135*200mm
- 2.材质:150g哑粉纸 三折页 过哑油;
- 3.裁切整齐无毛边;
- 4.双面印刷 PANTONECoolGray 8C 色彩准确,无套印不准等现象;
- 5.其他要求:产品需满足REACH法规及最新RoHS指令要求。
 - 产品需满足欧可林《包装材料来料检验通用标准》。
- 6.公差: ±1mm
- 7.标注单位mm